
### Rittal - The System.

Faster - better - everywhere.

## Blue e+ fan-and-filter unit

Greater Power & Efficiency for your Enclosure Cooling



## Blue e+ fan-and-filter units – Best in class



Success is often down to details. Fan-and-filter units are small but vital components in the design and ongoing smooth running of control-gear and switchgear, because they help to keep machines and equipment operating reliably, efficiently and for a longer time.

This calls for power. Exceptional performance. Optimum design and technology. Rittal's Blue e+fan-and-filter unit sets new standards in enclosure climate control. It was designed specifically to go the extra mile, rather like a tireless runner driven by the determination to become best in their discipline.



## The classes: AC/DC, EC and EMC.

Discover how the Blue e+ fan-and-filter unit can significantly improve your operations, without even breaking a sweat.

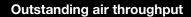
## Blue e+ fan-and-filter units (AC/DC)

40%



more air throughput thanks to the integrated pleated filter





The endurance of a long-distance runner:

The Blue e+ fan-and-filter combines durability with performance. Together with the pleated filter that is supplied as standard, it boasts 40% greater air throughput than the previous generation of chopped-fibre filters.

This saves energy and money by allowing you to use smaller output classes. The unique diagonal fan technology ensures uniform ventilation inside the enclosure, for reliable protection of your components.

#### Pleated filter as standard

Perfectly designed for endurance: Outstanding performance demands the very best equipment. The integrated pleated filter extends the service life two- to threefold, thanks to the 6 times larger surface area, coupled with an ingenious design which traps tiny dust particles. The pleated filter guarantees protection to IP 54 and achieves 50% better separation performance.

Use of the absorber mat guarantees protection to IP 55. Your added bonus: 80% more air throughput.

2-3 times
longer service life
with the pleated filter
as standard

## Blue e+ fan-and-filter units (AC/DC)

#### Easily fitted in the enclosure

As simple as putting on your shoes: With perfect preparation, you can get off to a head start. The fan-and-filter unit snaps easily onto the enclosure; no tools are required. What's more, the bayonet fitting ensures that the airflow direction can be easily reversed and without tools.

Particularly user-friendly: The mounting cut-outs, protection rating and output category are all identical to the previous generation of fan-and-filter units, thereby making changeover especially easy.



# Tool-free installation

in the enclosure







#### Improved opening mechanism

An athlete's peak performance is always improved by the right hydration at the right time. Opening just as easily as a water bottle, with these fan-and-filter units, maintenance and filter mat changes become child's play. In cases which do not support tool-free opening of the louvred grille (e.g. high-current distributors to IEC 61439-1), the security clip ensures that the required safety standards are met.





## Blue e+ fan-and-filter units with EC technology

#### EC fan with IoT compatibility

Just like a smooth baton handover in a relay:

A team is more successful when information is pa

A team is more successful when information is passed on reliably and seamlessly.

The IoT-compatible Blue e+ EC fan-and-filter unit guarantees continual and uninterrupted data exchange. This helps to avoid machine downtime and minimize service costs.

#### Here's why the EC fan-and-filter unit is the best choice:

- Exceptional motor efficiency means 60% energy savings during operation.
- Any malfunction or fault is immediately reported by the alarm to prevent fan failures.
- Multi-voltage capability guarantees worldwide use.



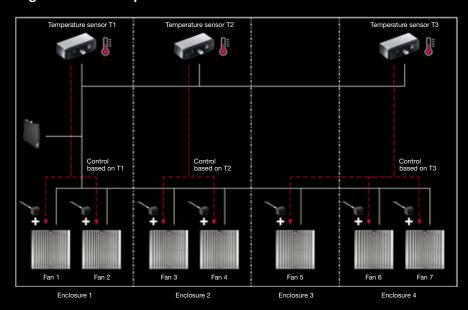




## Blue e+ fan-and-filter units with EC technology

#### **Digital activation options**

Cost-saving, straightforward and manageable: Up to 8 fan-and-filter units can be operated with just one IoT interface. Individual fan-and-filter units in a bayed enclosure suite may be grouped together with different sensors for, amongst other things, individual temperature management.



#### **Emergency cooling function**

A much-needed boost: When you push a system to its limits, it needs a helping hand to deliver maximum performance. This prompted Rittal to equip the EC fan-and-filter unit with an emergency cooling function which actively counteracts overheating inside the enclosure. As soon as the temperature exceeds the defined tolerance threshold, the fan speed automatically ramps up to maximum which releases up to 40% more air throughput to prevent components from overheating and avoids expensive system downtime.

40% higher air throughput when needed



#### **Automatic filter cleaning**

Catching your breath: Every power phase is followed by a few moments of recovery. That's why our EC fan-and-filter units have automatic filter cleans throughout the day. The airflow direction is briefly reversed to "blow out" the filter. Fine dust particles caught in the filter are removed. This extends the filter service life by 20%, which in turn reduces your maintenance costs.





#### **Demand-based filter maintenance**

Analysis like a smartwatch: A healthy system relies on meticulous care.

The Rittal IoT interface continuously records the running time and speed of the EC motor and indicates when the next filter change is necessary. With predictive maintenance, you benefit from optimum maintenance planning that reduces your energy and servicing costs.





## Blue e+ technology creates lasting and long-term sustainable added value



#### Powerful

With its unique diagonal fan technology and pleated filter as standard, the Blue e+ fan-and-filter unit is simply unbeatable.



#### Reliable

The Blue e+ EC fan-and-filter unit with its innovative IoT compatibility helps prevent or delay equipment failures.




### Straightforward & user-friendly

Tool-free assembly and maintenance with the Blue e+ fan-and-filter unit.



#### Efficien<sup>®</sup>

60% energy savings due to the EC motor in the Blue e+ fan-and-filter unit.





#### Air throughput

From 15 to 683 CFM (20 to 1160 m<sup>3</sup>/h)



#### Colors

- RAL 7035
- RAL 9005



#### **Options**

- AC/DC
- EC
- EMC



#### IP protection category

- IP 54 with pleated filter
- IP 55 with pleated filter and absorber mat
- IP 56 with pleated filter and hose-proof hood

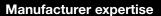
### Rittal Service

Uninterrupted and fault-free processes are the basis for the smooth-running of your production facilities. The Rittal After-Sales Service team are experts in all aspects of servicing, from installation and commissioning, to trouble-shooting, repairs and maintenance, through to efficiency optimization and upgrades.

#### All from a single source

We deliver the right solutions to meet your increasing need for flexibility and short response times.

- Fast, off-the-shelf availability of original spare parts
- Direct contact with our technical customer support team



Our fully-qualified and specialist service technicians are on hand to assist you with expert knowledge, experience and expertise covering a range of industrial and IT applications:

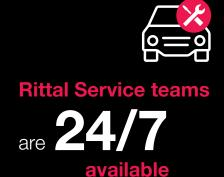
- Fast, professional troubleshooting
- Risk minimization by avoiding downtime

#### Always on-hand, always nearby

With 150 service locations and more than 1,000 service experts worldwide, you can rely on rapid international support.

- Comprehensive service network means help is never far away
- Avoid production downtime





Blue e+ fan-and-filter unit

## Overview of Blue e+ fan-and-filter units

#### Blue e+ fan-and-filter units (AC/DC)

Model No.	Air throughput, unimpeded airflow @ 60 Hz	Air throughput with outlet filter @ 60 Hz	Rated operating voltage	Mounting cut-out	Color	Matching outlet filter
3237.700	14.71 cfm/25 m³/h	10.59 cfm/18 m <sup>3</sup> /h	230 V, 1~, 50 Hz/60 Hz	92 x 92 mm	RAL 7035	3237.300
3237.708	14.71 cfm/25 m <sup>3</sup> /h	10.59 cfm/18 m <sup>3</sup> /h	230 V, 1~, 50 Hz/60 Hz	92 x 92 mm	RAL 9005	3237.308
3237.710	14.71 cfm/25 m <sup>3</sup> /h	10.59 cfm/18 m <sup>3</sup> /h	115 V, 1~, 50 Hz/60 Hz	92 x 92 mm	RAL 7035	3237.300
3237.718	14.71 cfm/25 m <sup>3</sup> /h	10.59 cfm/18 m <sup>3</sup> /h	115 V, 1~, 50 Hz/60 Hz	92 x 92 mm	RAL 9005	3237.308
3237.724	11.77 cfm/20 m <sup>3</sup> /h	8.83 cfm/15 m <sup>3</sup> /h	24 V (DC)	92 x 92 mm	RAL 7035	3237.300
3238.700	42.38 cfm/72 m³/h	27.07 cfm/46 m <sup>3</sup> /h	230 V, 1~, 50 Hz/60 Hz	124 x 124 mm	RAL 7035	3238.300
3238.708	42.38 cfm/72 m <sup>3</sup> /h	27.07 cfm/46 m <sup>3</sup> /h	230 V, 1~, 50 Hz/60 Hz	124 x 124 mm	RAL 9005	3238.308
3238.710	42.38 cfm/72 m <sup>3</sup> /h	27.07 cfm/46 m³/h	115 V, 1~, 50 Hz/60 Hz	124 x 124 mm	RAL 7035	3238.300
3238.718	42.38 cfm/72 m <sup>3</sup> /h	27.07 cfm/46 m <sup>3</sup> /h	115 V, 1~, 50 Hz/60 Hz	124 x 124 mm	RAL 9005	3238.308
3238.724	37.08 cfm/63 m <sup>3</sup> /h	28.25 cfm/48 m <sup>3</sup> /h	24 V (DC)	124 x 124 mm	RAL 7035	3238.300
3239.700	73.57 cfm/125 m³/h	61.21 cfm/104 m <sup>3</sup> /h	230 V, 1~, 50 Hz/60 Hz	177 x 177 mm	RAL 7035	3239.300
3239.708	73.57 cfm/125 m³/h	61.21 cfm/104 m <sup>3</sup> /h	230 V, 1~, 50 Hz/60 Hz	177 x 177 mm	RAL 9005	3239.308
3239.710	73.57 cfm/125 m <sup>3</sup> /h	61.21 cfm/104 m <sup>3</sup> /h	115 V, 1~, 50 Hz/60 Hz	177 x 177 mm	RAL 7035	3239.300
3239.718	73.57 cfm/125 m <sup>3</sup> /h	61.21 cfm/104 m <sup>3</sup> /h	115 V, 1~, 50 Hz/60 Hz	177 x 177 mm	RAL 9005	3239.308
3239.724	64.74 cfm/110 m³/h	54.15 cfm/92 m <sup>3</sup> /h	24 V (DC)	177 x 177 mm	RAL 7035	3239.300
3240.700	112.42 cfm/191 m <sup>3</sup> /h	94.76 cfm/161 m <sup>3</sup> /h	230 V, 1~, 50 Hz/60 Hz	224 x 224 mm	RAL 7035	3240.300
3240.708	112.42 cfm/191 m³/h	94.76 cfm/161 m³/h	230 V, 1~, 50 Hz/60 Hz	224 x 224 mm	RAL 9005	3240.308
3240.710	112.42 cfm/191 m <sup>3</sup> /h	94.76 cfm/161 m <sup>3</sup> /h	115 V, 1~, 50 Hz/60 Hz	224 x 224 mm	RAL 7035	3240.300
3240.718	112.42 cfm/191 m <sup>3</sup> /h	94.76 cfm/161 m <sup>3</sup> /h	115 V, 1~, 50 Hz/60 Hz	224 x 224 mm	RAL 9005	3240.308
3240.724	128.31 cfm/218 m³/h	112.42 cfm/191 m <sup>3</sup> /h	24 V (DC)	224 x 224 mm	RAL 7035	3240.300
3241.700	164.80 cfm/280 m <sup>3</sup> /h	144.79 cfm/246 m <sup>3</sup> /h	230 V, 1~, 50 Hz/60 Hz	224 x 224 mm	RAL 7035	3240.300
3241.708	164.80 cfm/280 m³/h	144.79 cfm/246 m <sup>3</sup> /h	230 V, 1~, 50 Hz/60 Hz	224 x 224 mm	RAL 9005	3240.308
3241.710	164.80 cfm/280 m <sup>3</sup> /h	144.79 cfm/246 m³/h	115 V, 1~, 50 Hz/60 Hz	224 x 224 mm	RAL 7035	3240.300
3241.718	164.80 cfm/280 m³/h	144.79 cfm/246 m <sup>3</sup> /h	115 V, 1~, 50 Hz/60 Hz	224 x 224 mm	RAL 9005	3240.308
3241.724	160.09 cfm/272 m³/h	142.44 cfm/242 m <sup>3</sup> /h	24 V (DC)	224 x 224 mm	RAL 7035	3240.300
3243.700	421.42 cfm/716 m <sup>3</sup> /h	379.63 cfm/645 m <sup>3</sup> /h	230 V, 1~, 50 Hz/60 Hz	292 x 292 mm	RAL 7035	3243.300
3243.708	421.42 cfm/716 m <sup>3</sup> /h	379.63 cfm/645 m <sup>3</sup> /h	230 V, 1~, 50 Hz/60 Hz	292 x 292 mm	RAL 9005	3243.308
3243.710	421.42 cfm/716 m <sup>3</sup> /h	379.63 cfm/645 m <sup>3</sup> /h	115 V, 1~, 50 Hz/60 Hz	292 x 292 mm	RAL 7035	3243.300
3243.718	421.42 cfm/716 m <sup>3</sup> /h	379.63 cfm/645 m <sup>3</sup> /h	115 V, 1~, 50 Hz/60 Hz	292 x 292 mm	RAL 9005	3243.308
3244.700	535.61 cfm/910 m³/h	438.49 cfm/745 m³/h	230 V, 1~, 50 Hz/60 Hz	292 x 292 mm	RAL 7035	3243.300
3244.708	535.61 cfm/910 m³/h	438.49 cfm/745 m <sup>3</sup> /h	230 V, 1~, 50 Hz/60 Hz	292 x 292 mm	RAL 9005	3243.308
3244.710	535.61 cfm/910 m³/h	438.49 cfm/745 m <sup>3</sup> /h	115 V, 1~, 50 Hz/60 Hz	292 x 292 mm	RAL 7035	3243.300
3244.718	535.61 cfm/910 m³/h	438.49 cfm/745 m <sup>3</sup> /h	115 V, 1~, 50 Hz/60 Hz	292 x 292 mm	RAL 9005	3243.308
3244.740	535.61 cfm/910 m <sup>3</sup> /h	438.49 cfm/745 m <sup>3</sup> /h	400 - 480 V, 3~, 50/60 Hz	292 x 292 mm	RAL 7035	3243.300



More information about Blue e+ fan-and-filter units can be found here:

www.rittal.com/ fan-and-filter-units-ac-dc

10 Blue e+ fan-and-filter unit

#### Blue e+ fan-and-filter units with EC technology

Model No.	Air throughput, unimpeded airflow @ 60 Hz	Air throughput with outlet filter @ 60 Hz	Rated operating voltage	Mounting cut-out	Color	Matching outlet filter
3240.900	128.31 cfm/218 m³/h	110.65 cfm/188 m <sup>3</sup> /h	100 – 240 V, 1~, 50 Hz/60 Hz	224 x 224 mm	RAL 7035	3240.300
3241.900	160.09 cfm/272 m³/h	141.26 cfm/240 m <sup>3</sup> /h	100 – 240 V, 1~, 50 Hz/60 Hz	224 x 224 mm	RAL 7035	3240.300
3243.900	367.86 cfm/625 m³/h	328.43 cfm/558 m <sup>3</sup> /h	100 – 240 V, 1~, 50 Hz/60 Hz	292 x 292 mm	RAL 7035	3243.300
3244.900	510.3 cfm/867 m <sup>3</sup> /h	420.83 cfm/715 m <sup>3</sup> /h	100 – 240 V, 1~, 50 Hz/60 Hz	292 x 292 mm	RAL 7035	3243.300
3245.900	683.34 cfm/1161 m <sup>3</sup> /h	567.98 cfm/965 m³/h	200 – 240 V, 1~, 50 Hz/60 Hz	292 x 292 mm	RAL 7035	3243.300
3245.908	683.34 cfm/1161 m <sup>3</sup> /h	567.98 cfm/965 m³/h	200 – 240 V, 1~, 50 Hz/60 Hz	292 x 292 mm	RAL 9005	3243.308
3245.910	683.34 cfm/1161 m <sup>3</sup> /h	567.98 cfm/965 m³/h	100 – 130 V, 1~, 50 Hz/60 Hz	292 x 292 mm	RAL 7035	3243.300
3245.918	683.34 cfm/1161 m <sup>3</sup> /h	567.98 cfm/965 m³/h	100 – 130 V, 1~, 50 Hz/60 Hz	292 x 292 mm	RAL 9005	3243.308



More information about Blue e+ fan-and-filter units with EC technology can be found here:

www.rittal.com/ fan-and-filter-units-ec

#### Blue e+ fan-and-filter unit EMC

Model No.	Air throughput, unim- peded airflow @ 60 Hz	Air throughput with outlet filter @ 60 Hz	Rated operating voltage	Mounting cut-out	Color	Matching outlet filter
3237.800	14.71 cfm/25 m³/h	10.59 cfm/18 m³/h	230 V, 1~, 50 Hz/60 Hz	92 x 92 mm	RAL 7035	3237.400
3237.810	14.71 cfm/25 m <sup>3</sup> /h	10.59 cfm/18 m <sup>3</sup> /h	115 V, 1~, 50 Hz/60 Hz	92 x 92 mm	RAL 7035	3237.400
3238.800	37.67 cfm/64 m³/h	27.07 cfm/46 m <sup>3</sup> /h	230 V, 1~, 50 Hz/60 Hz	124 x 124 mm	RAL 7035	3238.400
3238.810	37.67 cfm/64 m³/h	27.07 cfm/46 m <sup>3</sup> /h	115 V, 1~, 50 Hz/60 Hz	124 x 124 mm	RAL 7035	3238.400
3238.824	31.19 cfm/53 m <sup>3</sup> /h	23.54 cfm/40 m <sup>3</sup> /h	24 V (DC)	124 x 124 mm	RAL 7035	3238.400
3239.800	67.69 cfm/115 m <sup>3</sup> /h	50.62 cfm/88 m <sup>3</sup> /h	230 V, 1~, 50 Hz/60 Hz	177 x 177 mm	RAL 7035	3239.400
3239.810	67.69 cfm/115 m <sup>3</sup> /h	50.62 cfm/88 m <sup>3</sup> /h	115 V, 1~, 50 Hz/60 Hz	177 x 177 mm	RAL 7035	3239.400
3239.824	58.86 cfm/100 m <sup>3</sup> /h	44.14 cfm/75 m <sup>3</sup> /h	24 V (DC)	177 x 177 mm	RAL 7035	3239.400
3240.800	92.41 cfm/157 m <sup>3</sup> /h	65.92 cfm/112 m³/h	230 V, 1~, 50 Hz/60 Hz	224 x 224 mm	RAL 7035	3240.400
3240.810	92.41 cfm/157 m <sup>3</sup> /h	65.92 cfm/112 m³/h	115 V, 1~, 50 Hz/60 Hz	224 x 224 mm	RAL 7035	3240.400
3241.800	144.2 cfm/245 m <sup>3</sup> /h	110.06 cfm/187 m <sup>3</sup> /h	230 V, 1~, 50 Hz/60 Hz	224 x 224 mm	RAL 7035	3240.400
3241.810	144.2 cfm/245 m <sup>3</sup> /h	110.06 cfm/187 m <sup>3</sup> /h	115 V, 1~, 50 Hz/60 Hz	224 x 224 mm	RAL 7035	3240.400
3243.800	347.26 cfm/590 m <sup>3</sup> /h	293.11/498 m <sup>3</sup> /h	230 V, 1~, 50 Hz/60 Hz	292 x 292 mm	RAL 7035	3243.400
3243.810	347.26 cfm/590 m <sup>3</sup> /h	293.11/498 m <sup>3</sup> /h	115 V, 1~, 50 Hz/60 Hz	292 x 292 mm	RAL 7035	3243.400
3244.800	453.2/770 m <sup>3</sup> /h	345.5 cfm/587 m <sup>3</sup> /h	230 V, 1~, 50 Hz/60 Hz	292 x 292 mm	RAL 7035	3243.400
3244.810	453.2/770 m <sup>3</sup> /h	345.5 cfm/587 m³/h	115 V, 1~, 50 Hz/60 Hz	292 x 292 mm	RAL 7035	3243.400
3245.800	547.97 cfm/931 m <sup>3</sup> /h	428.48 cfm/728 m <sup>3</sup> /h	200 V - 240 V, 1~, 50 Hz/60 Hz	292 x 292 mm	RAL 7035	3243.400
3245.810	547.97 cfm/931 m <sup>3</sup> /h	428.48 cfm/728 m <sup>3</sup> /h	100 V - 130 V, 1~, 50 Hz/60 Hz	292 x 292 mm	RAL 7035	3243.400



More information about Blue e+ fan-and-filter units EMC can be found here:

www.rittal.com/ fan-and-filter-units-emc

Blue e+ fan-and-filter unit

# US1081-BR-TR - 4/25

### Rittal - The System.

Faster – better – everywhere.

- Enclosures
- Power Distribution
- Climate Control
- IT Infrastructure
- Software & Services

You can find the contact details of all Rittal companies throughout the world here.



www.rittal.com/contact

